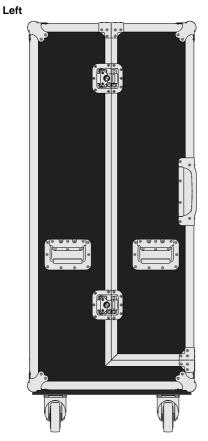


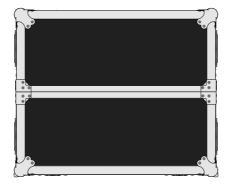
Part No 92682-1

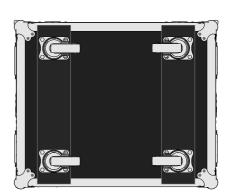
Drawn By Simon

Front Back Right

| Front | Fr







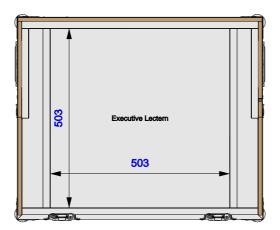
28/04/2025 Page 1 of 2



Part No 92682-1

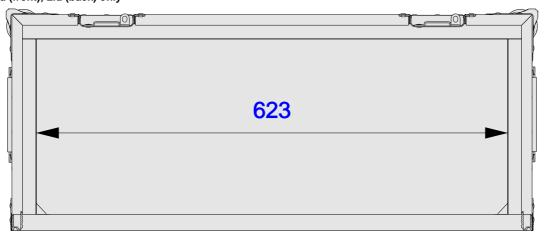
Drawn By Simon

Plan - Base only (filtered)



Executive Lectern Length: 620mm Width: 500mm Height: 1200mm

Underside - Lid (front), Lid (back) only



28/04/2025 Page 2 of 2